

Film Capacitors - AC Capacitors

Motor run capacitors

Series/Type: Fan application Ordering code: B32415G*

Date: 2018-08-17

Version: 4

© EPCOS AG 2018. Reproduction, publication and dissemination of this publication, enclosures hereto and the information contained therein without EPCOS' prior express consent is prohibited.

EPCOS AG is a TDK Group Company.



Film Capacitors – AC Capacitors

B32415G*

Motor run capacitors

Fan application

Construction

- Metallized polypropylene film
- Plastic case
- Polyurethane
- Dry type

Features


- Self-healing properties
- Low dissipation factor
- High insulation resistance
- Compliance to IS 1709
- Ø25 mm and Ø27 mm versions available

Typical applications

 For general sine wave applications, mainly as motor run capacitor for fans



Flexible wire terminals



Technical data and specifications						
Reference standards IS 1709						
Safety class	P 0					
Rated capacitance C _R	As per dimension table					
Tolerance	± 5%					
Rated voltage V _R	440 V AC					
Rated frequency f _R	50 Hz					
Maximum ratings						
Maximum permissible voltage V _{max}	1.1 V_R (V_R = rated voltage)					
Maximum permissible current I _{max}	1.3 I _R	(I _R = rated current)				



Film Capacitors – AC Capacitors

B32415G*

Motor run capacitors

Fan application

Test data					
AC test voltage terminal to terminal V _{TT}	1.5 V _R , 2 s(routine test)				
	1.5 V _R , 10 s (type test)				
Insulation resistance R_{ins} or time constant τ at +20 °C, Rel. Humidity \leq 65%(minimum as-delivered values)	3,000 s				
Dissipation factor tan δ at +20 °C	≤ 4.0 x 10 ⁻³ (1KHz)				
Maximum rate of voltage rise dv/dt _{max}	10 V/μs				
Climatic data					
Climatic category	25/085/21 to IEC 60068-1				
Lower category T _{min}	−25 °C				
Upper category T _{max}	+85 °C				
Damp heat test t _{test}	21 days				
Mechanical and thermal properties					
Can and top disk material	Plastic as per IS 1709				
Compatibility to RoHS					
Compliance to directive 2011/65/EU	RoHS				
Marking	Cx µF VRMS VAC B32415G S0/60Hz 25/085/21 MPP 'SH' IS: 1709 WW.YY PO Number Where, Cx – Capacitance value VRMS – Rated Voltage Tx% – Tolerance on capacitance WW.YY – Week code PO Number – Internal traceability number				

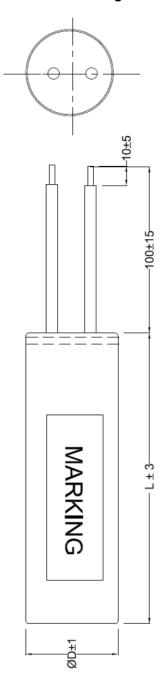


B32415G*

Motor run capacitors

Fan application

Dimensional drawing





B32415G*

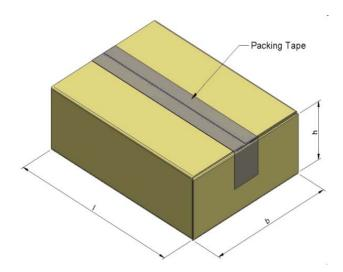
Motor run capacitors

Fan application

Ordering codes and packing units (Ø25 mm type)

Voltage	Capacitance	Dimensions	Ordering code			
VAC	μF	ØD x L (mm)				
440	1	25 x 40	B32415G5105J213			
	1.25	25 x 50	B32415G5125J523			
	1.5	25 x 40	B32415G5155J213			
	2	25 x 40	B32415G5205J213			
	2.25	25 x 40	B32415G5225J213			
	2.5	25 x 40	B32415G5255J213			
	3.15	25 x 40	B32415G5315J213			
	4	25 x 50	B32415G5405J213			

Packaging specification



Dimensions	Unit carton				Master carton			
D x L (mm)	l ±10	b ±10	h ±10	Qty	1 ±10	b ±10	h ±10	Qty
25 x 40	340	170	170	100	630	310	400	600
25 x 50	340	170	170	100	630	310	400	600



B32415G*

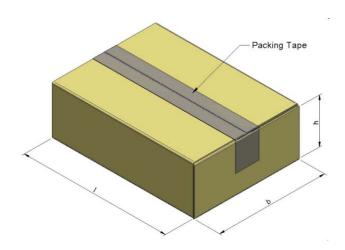
Motor run capacitors

Fan application

Ordering codes and packing units (Ø27 mm type)

Voltage	Capacitance	Dimensions	Ordering code		
VAC	μF	ØD x L (mm)			
	1.5	27 x 50	B32415G5155J214		
	2	27 x 50	B32415G5205J214		
	2.25	27 x 50	B32415G5225J214		
440	2.5	27 x 50	B32415G5255J214		
	3.15	27 x 50	B32415G5315J214		
	4	27 x 50	B32415G5405J214		

Packaging specification (Ø27 mm type)



Dimensions	Unit carton				Master carton			
D x L (mm)	l ±10	b ±10	h ±10	Qty	I ±10	b ±10	h ±10	Qty
27 x 50	340	170	170	100	630	310	400	600



Film Capacitors - AC Capacitors

B32415G*

Motor run capacitors

Fan application

Cautions and warnings

Please read "Applications warning, installation and maintenance instructions" and the "General Safety Data Sheet for Power Capacitors" issued by ZVEI, which are available on the internet at www.epcos.com/ac_capacitors, to ensure optimum performance and to prevent products from failing, and in worst case, bursting and fire. Information given in the data sheet reflects typical specifications. You are kindly requested to approve our product specifications or request our approval for our specification before ordering.

Display of ordering codes for EPCOS products

The ordering code for one and the same EPCOS product can be represented differently in data sheets, data books, other publications, on the EPCOS website, or in order-related documents such as shipping notes, order confirmations and product labels. The varying representations of the ordering codes are due to different processes employed and do not affect the specifications of the respective products. Detailed information can be found on the Internet under www.epcos.com/orderingcodes

Important notes

The following applies to all products named in this publication:

- 1. Some parts of this publication contain statements about the suitability of our products for certain areas of application. These statements are based on our knowledge of typical requirements that are often placed on our products in the areas of application concerned. We nevertheless expressly point out that such statements cannot be regarded as binding statements about the suitability of our products for a particular customer application. As a rule, EPCOS is either unfamiliar with individual customer applications or less familiar with them than the customers themselves. For these reasons, it is always ultimately incumbent on the customer to check and decide whether an EPCOS product with the properties described in the product specification is suitable for use in a particular customer application.
- 2. We also point out that in individual cases, a malfunction of electronic components or failure before the end of their usual service life cannot be completely ruled out in the current state of the art, even if they are operated as specified. In customer applications requiring a very high level of operational safety and especially in customer applications in which the malfunction or failure of an electronic component could endanger human life or health (e.g. in accident prevention or life-saving systems), it must therefore be ensured by means of suitable design of the customer application or other action taken by the customer (e.g. installation of protective circuitry or redundancy) that no injury or damage is sustained by third parties in the event of malfunction or failure of an electronic component.
- 3. The warnings, cautions and product-specific notes must be observed.
- 4. In order to satisfy certain technical requirements, some of the products described in this publication may contain substances subject to restrictions in certain jurisdictions (e.g. because they are classed as hazardous). Useful information on this will be found in our Material Data Sheets on the Internet (www.epcos.com/material). Should you have any more detailed questions, please contact our sales offices.
- 5. We constantly strive to improve our products. Consequently, the products described in this publication may change from time to time. The same is true of the corresponding product specifications. Please check therefore to what extent product descriptions and specifications contained in this publication are still applicable before or when you place an order. We also reserve the right to discontinue production and delivery of products. Consequently, we cannot guarantee that all products named in this publication will always be available. The aforementioned does not apply in the case of individual agreements deviating from the foregoing for customer-specific products.
- 6. Unless otherwise agreed in individual contracts, all orders are subject to the current version of the "General Terms of Delivery for Products and Services in the Electrical Industry" published by the German Electrical and Electronics Industry Association (ZVEI).
- 7. Our manufacturing sites serving the automotive business apply the IATF 16949 standard. The IATF certifications confirm our compliance with requirements regarding the quality management system in the automotive industry. Referring to customer requirements and customer specific requirements ("CSR") TDK always has and will continue to have the policy of respecting individual agreements. Even if IATF 16949 may appear to support the acceptance of unilateral requirements, we hereby like to emphasize that only requirements mutually agreed upon can and will be implemented in our Quality Management System. For clarification purposes we like to point out that obligations from IATF 16949 shall only become legally binding if individually agreed upon.



Important notes

8. The trade names EPCOS, CeraCharge, CeraDiode, CeraLink, CeraPad, CeraPlas, CSMP, CTVS, DeltaCap, DigiSiMic, ExoCore, FilterCap, FormFit, LeaXield, MiniBlue, MiniCell, MKD, MKK, MotorCap, PCC, PhaseCap, PhaseCube, PhaseMod, PhiCap, PowerHap, PQSine, PQvar, SIFERRIT, SIFI, SIKOREL, SilverCap, SIMDAD, SiMic, SIMID, SineFormer, SIOV, ThermoFuse, WindCap are trademarks registered or pending in Europe and in other countries. Further information will be found on the Internet at www.epcos.com/trademarks.

Release 2018-06